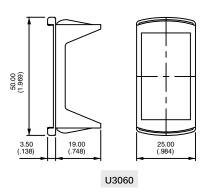
# APEM

## K range

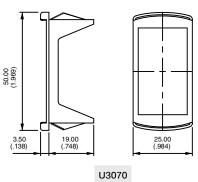
Power rocker switches and indicators • symbols and accessories

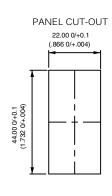
#### 22 X 44 ADAPTERS

FRONT PANEL DISMOUNTING









### Recommended panel thickness

**U3060** 0.60 mm to 1.50 mm

U3070 1.60 mm -0.1/0 to 5.60 mm -0.1/0 in stages of 0.40 mm

#### Adapter colors (replace 0 with code)

1/4 Dark blue2 Black

White

4 Grey5 Yellow6 Red

7/1

#### **ACTUATOR REMOVING TOOL**

(NOT SUITABLE FOR USE WITH KH1 MODELS - 4-SIDE PROTECTION GUARDS)

#### Extract actuator (KR only)

Allows the extraction of the rocker / rocker support assembly. Place the 2 claws under the support and push as indicated by the arrow.

#### Extract rocker (KR only)

Allows to separate the rocker from its support. Insert the tool between rocker and support as indicated by the arrrow. Pull out the tool in the opposite direction.

#### Extract switch (KR, KL and KI)

Allows to extract switch from panel mounting units. 2 Tools are necessary. Insert the tools between switch and panel mounting units from the rear to compress the snap-in device. Pull off switch manually.



2 tools are supplied

#### **BLANKING CAPS**

Usefull for future extensions.

Connectors can be hanged on specific hole plugs. Contact APEM.

U2272	Blue Dark blue Black	U2275 U2276 U2277	Red Ivory
U2273	Green	_	Orange



